

CMS-WHT-103951SPP

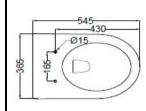
SPECIFICATION DATA SHEET

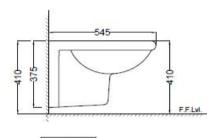
PRODUCT DETAILS				
Manufacturer :	Essco	Туре:	Wall Hung WC	
Colour:	White	Flush valves	Regular, Dual & I Flush advantages	
Outlet	Horizontal	Material:	Ceramic - Vitreous China	
Tochnical Datails	Internal diameter of inlet hole dia. Ø 55 ± 3 mm			

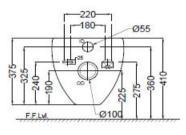
External diameter of outlet hole dia. Ø 100 ± 5 mm PRODUCT IMAGE



TECHNICAL DRAWING







TOP VIEW

SIDE VIEW

BACK VIEW

Product Dimension	365x545x375 mm	FEATURES		
Product Weight	15.38 kg	Complete Trap Glaze,Packed with Accessories,Dual Flushing - 3/6 LPF, Anti germ glaze.		
ACCESSORIES INCLUDED				
PP soft close seat cover		CMS-WHT-101S		
Inlet & Outlet gasket		ZPS-WHT-GK01		
ACCESSORIES EXCLUDED				
Rag bolt		ZPS-SNS-RB01 & ZPS-MST-RB02		
Concealed cistern model no		JCS-WHT-2400S,2400FS,2400WS		
CERTIFICATION				

All technical dimensions are in accordance to Bureau of Indian Standards

DISCLAIMER: Our every effort has been made to ensure factual accuracy, the information presented subject to changes due to requirements in different sites, markets and/ or countries. All dimensions are in mm (Tolerance ± 5 MM). Jaquar reserves the right to make the necessary amendments at any time without prior notice.